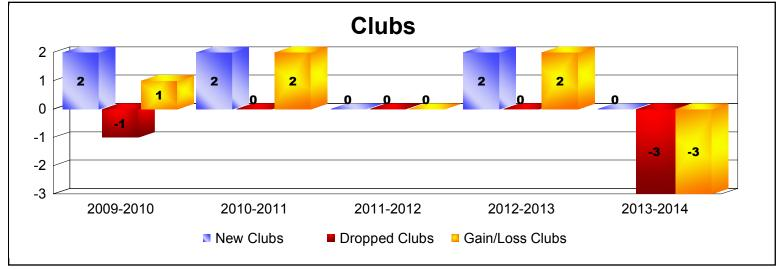
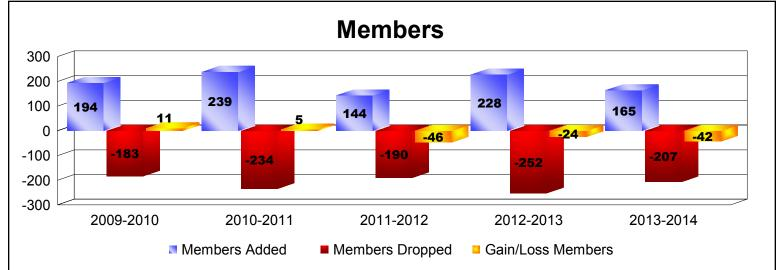
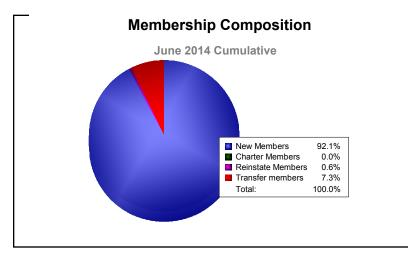
District 107 C

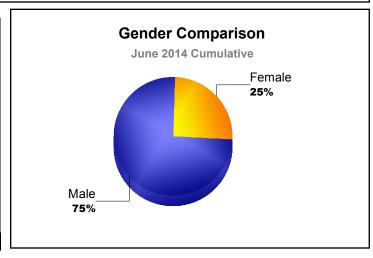
As of June 2014 Cumulative

Year	New Clubs	Dropped Clubs	Gain/ Loss Clubs	New Members	Charter Members	Reinstate Members	Transfer Members	Total Member Added	Total Members Dropped	Gain/ Loss Members
2009-2010	2	-1	1	136	51	0	7	194	-183	11
2010-2011	2	0	2	170	54	4	11	239	-234	5
2011-2012	0	0	0	128	0	8	8	144	-190	-46
2012-2013	2	0	2	146	67	6	9	228	-252	-24
2013-2014	0	-3	-3	152	0	1	12	165	-207	-42
Average	1	-1	0	146	34	4	9	194	-213	-19









MBR0065 Page 1 of 1 9/2/2014 12:29:33PM